

National Aboriginal Capital Corporations Association



Introduction

- What is it?
 - One place to store and link NACCA's data
 - Data is stored in a standardized way
- Why build it?
 - Respond to variety of inquiries from stakeholders
 - Helps the network tell a compelling story
 - Program management and design

"It all starts with good data"



Mapping and Grouping the AFI Network

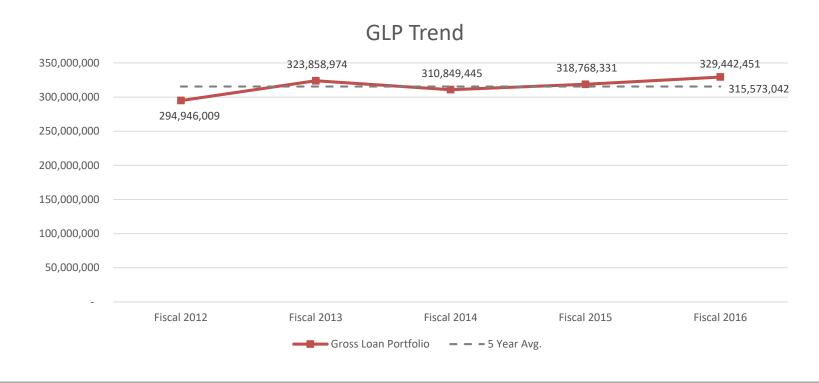


AB	BC	MB	NS	NT	NU	ON	QC	SK	YT	Total
5	8	9	1	4	2	8	4	6	1	48

lame
kaitcho Business Development Corporation
Ilberta Indian Investment Corporation
II Nations Trust Company
peetogosan (Métis) Development Inc.
affin Business Development Corporation
eaver River Community Futures Development Corporation
edar Lake CFDC
FDC of Central Interior First Nations
larence Campeau Development Fund
ommunity Futures North Central Development
orporation de développement Économique Montagnaise
akota Ojibway Community Futures Development Corporat
Däna Näye Ventures
Oeh Cho Business Development Centre
EYOU Economic Group / CFDC Inc.
irst Peoples Economic Growth Fund Inc.
laida Gwaii Community Futures
ndian Agricultural Program of Ontario
ndian Business Corporation
itayan CFDC
itikmeot Community Futures Inc.
ouis Riel Capital Corporation
Nétis Voyageur Development Fund Inc.
lative Fishing Association
lishnawbe Aski Development Fund
lorthern Enterprise Fund Inc.
Iorthwest Manitoba Community Futures Development Cor
luu-chah-nulth Economic Development Corporation
IWT Métis Dene Development Fund
ainy Lake Tribal Area Business & Financial Services Corpora askatchewan Indian Equity Foundation Inc.



Past Uses — Time Series Analysis





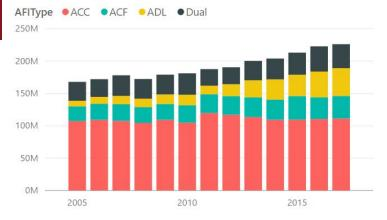
Past Uses – Breakdowns



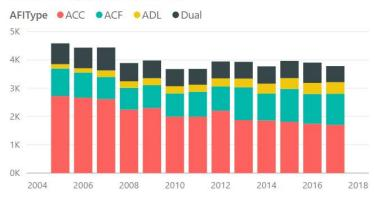




Gross Loan Portfolio by DBReportYear and AFIType



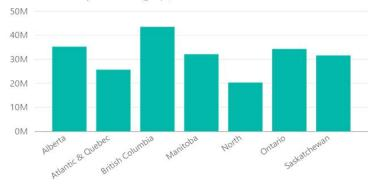
Loans Outstanding by DBReportYear and AFIType



Gross Loan Portfolio by ProvinceDesc

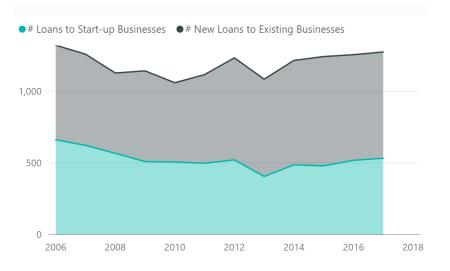


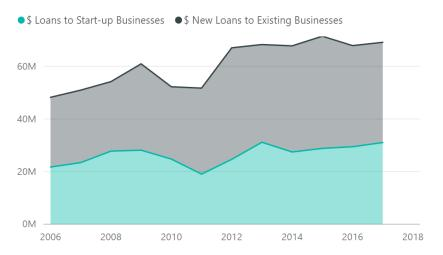
Gross Loan Portfolio by ProvinceDesc (groups)





Annual Lending Trends







A Closer Look at AFIs in Need of Additional Capital

